

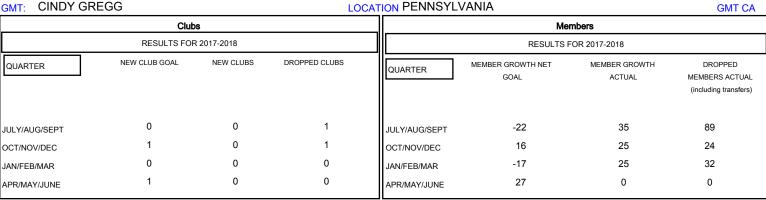
CINDY GREGG

MONTHLY MEMBERSHIP PROGRESS REPORT

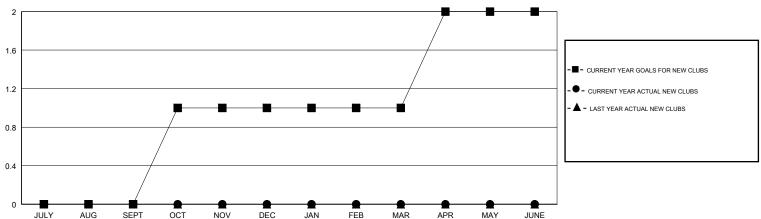
District 14 P

Results as of: 03/31/2018

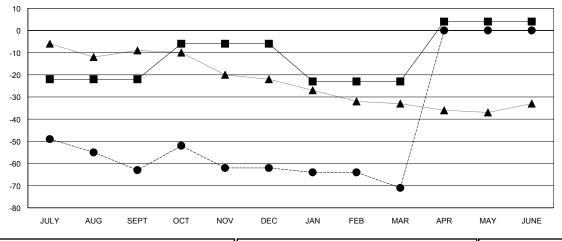
LOCATION PENNSYLVANIA



GOALS AND ACTUAL NEW CLUBS CUMULATIVE







- ■ - MEMBER GROWTH NET GOAL	
- ● - MEMBER GROWTH ACTUAL	
- ▲ - LAST YEAR MEMBERSHIP ACTUAL	

DROPPED CLUBS: 2	
DROPPED MEMBERS	
DECEASED	23
CLUB CANCELLED	0
OTHER	122
TOTAL	145

25 CLUBS OF 44 ADDED 1 OR MORE	
NEW MEMBERS	
	1
	1

MALE	908 (75.48%) 295 (24.52%)
FEMALE Women Percentage	Fiscal Year Goal: 25%

GENDER DISTRIBUTION

	TOTAL FAMILY UNIT MEMBERS	240
CLICK HERE FOR CUMULATIVE		
MEMBERSHIP DATA		
	FAMILY MEMBERS PAYING HALF	122
	DUES	
1		